



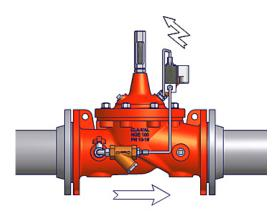
### On/Off Solenoid Control Valve

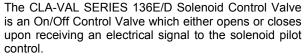
3-Way Solenoid Valve 311-D or 311-C

# Simple, Reliable and Accurate

- Completely Automatic Operation
- Easy Adjustment and Maintenance
- Quality Approved Materials
- World Wide Support

#### CLA-VAL SERIES 136 Main Function





The CLA-VAL SERIES 136 Solenoid Control Valve is a Step by Step Control Valve.

#### ▶ CLA-VAL 136E/D-01 & -03 Typical Application

The CLA-VAL 136E/D-01 & -03 Solenoid Control Valve is an On/Off Control Valve which either fully opens when the solenoid is energized or fully closes when the solenoid is de-energized.

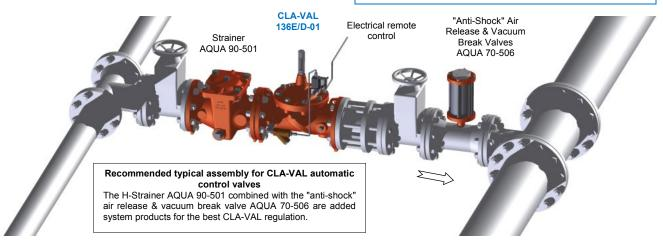
The CLA-VAL 136E/D-01 & -03 is typically designed for industrial uses like control of process water for batching, mixing, washing or other on/off applications.

The CLA-VAL 136E/D-01 & -03 can also be used as a Level Control Valve by using a float switch sending an electrical signal to open or close the valve

## Make your Valve even Better!

LFS Option? Control Low flows or night flows KO Option? Extend valve life with Anti-Cavitation trim KG1 Option? Use stem cleaning for harsh water Maintenance? Check on periodic maintenance Environment? Adapt to high temperatures or frost risk Security? Add hydraulic safety back-up to your valve Protection? Remove excessive system overpressures Corrosion? Protect your valve with upgraded materials

Not just Products but Solutions: contact CLA-VAL!



▶ CLA-VAL UK Limited

www.cla-val.co.uk

info@cla-val.co.uk

1 - 136001DE

D 12/18